
# LIGHTWEIGHT ALUMINUM BACKSHELLS

## FOR USE WITH D-SUB CONNECTORS

Positronic Lightweight Aluminum Backshells ensure highperformance connections and a long life in the field. Built for mission-critical applications, these backshells provide an excellent combination of size, weight, performance and protection. Choose from one of our three standard designs or a custom solution to meet your needs.

Trust Positronic to deliver The Science of Certainty.

- Internal Grounding
- Wide Aperture
- Quick Disconnect Lock or Jackscrews
- All Shell Sizes





THE SCIENCE OF CERTAINTY®

M019 20/04



## **GROUND SCREWS**

- Sized and spaced for use with 6.35mm [.250 inch] diameter ring terminals
- Ground shelf height and ground screw length allow for stacking of ring terminals
- Holes are pre-tapped for ease of installation
- Ground screws are located outside the exiting wire path to facilitate wire routing
- Ground holes are tapped through to the outside which provide for optional external grounding

## LOCKING SYSTEM

• Available with jackscrews or quick disconnect locking device

## SPACIOUS INTERIOR

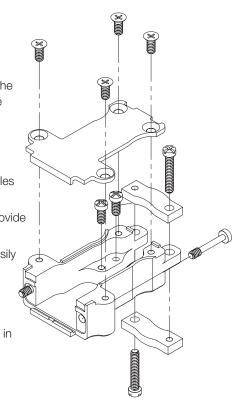
- Shape maximizes internal area which facilitates harness assembly
- No obstruction behind any portion of the connector body allows backshell to be used with Combo-D connectors

#### APERTURE / STRAIN RELIEF

- Appropriate for high density wire bundles using twisted, shielded pairs
- Cable clamps can be "spooned" to provide strain relief for small wire bundle
- Wide form factor allows the user to easily meet bend radius requirements

## THUMB GRIPS

• Grip facilitates installation and removal in tight spaces



# TECH SPECS

MATERIAL AND FINISHES	
Backshell & Cable Clamps	Aluminum; aluminum with electroless nickel plate; aluminum with yellow anodize; aluminum with yellow chromate conversion. Zinc content is 1% maximum.
Jackscrews & Screws	Steel with nickel plate; brass with zinc plate and chromate seal; brass, with 1.27µm min Au over Cu. Stainless steel options available, contact Technical Sales.
Actuation Lock System	Steel with nickel plate

#### ELECTRICAL

Range of Operation, Calculated Method 2 GHz minimum

MECHANICAL	
Ground Screws	Can accept up to 6.35mm [.250 inch] diameter ring terminal.
Locking System	Jackscrews or quick disconnect locking device.

#### ENVIRONMENTAL

Operating Temperature

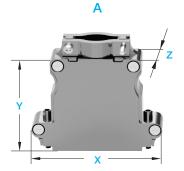
-55 to 125°C







AL

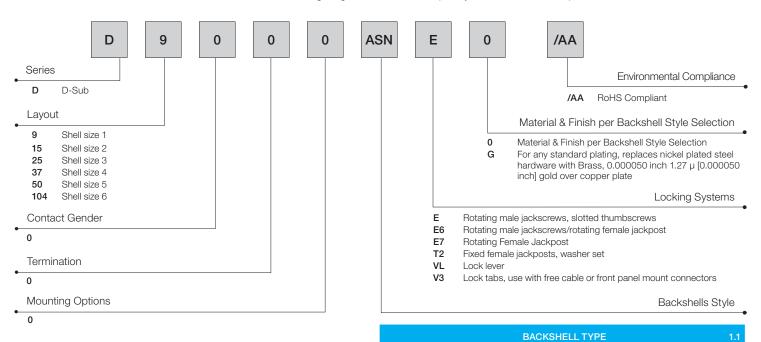


		STRAIG	HT EXIT	SIDE EXIT		STRAIGHT EXIT, LOW-PROFILE
mm [inches]	Shell Size	Locking System E, E6, or E7	Locking System T2, VL, or V3	Locking System E, E6, or E7	Locking System T2, VL, or V3	Locking System E, E6, or E7
	1	4	4	1	2	1
INTERNAL	2	4	4	2	3	2
GROUND SCREWS	3	4	4	3	3	2
	4, 5, 6 <b>*</b> 0	6	6	4	4	2
	1	38.71 [1.524]	30.96 [1.219]	38.72 [1.524]	30.96 [1.219]	32.33 [1.273]
	2	47.04 [1.852]	39.29 [1.547]	47.07 [1.852]	39.29 [1.547]	40.64 [1.600]
X DIMENSION	3	60.76 [2.392]	53.19 [2.094]	60.76 [2.392]	53.19 [2.094]	54.61 [2.150]
	4, 6 <sup>*0</sup>	77.22 [3.040]	69.49 [2.736]	77.22 [3.040]	69.49 [2.736] <sup>*0</sup>	71.12 [2.800]
	5	74.83 [2.946]	67.11 [2.642]	74.83 [2.946]	67.11 [2.642]	68.60 [2.701]
Y	1	53.09 [2.090]	50.08 [2.000]	55.84 [2.198]	50.92 [2.005]	35.05 [1.380]
	2	53.09 [2.090]	50.08 [2.000]	62.91 [2.477]	59.96 [2.361]	37.85 [1.490]
DIMENSION	3	53.09 [2.090]	50.08 [2.000]	62.85 [2.474]	59.96 [2.361]	37.85 [1.490]
	4, 5, 6 <sup>*0</sup>	59.44 [2.340]	57.15 [2.250]	74.07 [2.916]	73.17 [2.881]	37.85 [1.490]
	1, 2, 3, 4	15.65 [.616]	14.88 [.586]	15.65 [.616]	14.88 [.586]	15.65 [.616]
Z DIMENSION	5	18.47 [.727]	17.70 [.697]	18.47 [.727]	17.70 [.697]	18.47 [.727]
	6 <sup>*0</sup>	20.07 [.790]	19.30 [.760]	20.07 [.790]	19.30 [.760]	20.07 [.790]
	1	9.19 [.362] x 12.27 [.483]	9.19 [.362] x 11.51 [.453]	9.19 [.362] x 12.27 [.483]	9.19 [.362] x 11.51 [.453]	8.64 [.340] x 11.98 [.471]
	2	17.53 [.690] x 12.27 [.483]	17.53 [.690] x 11.51 [.453]	17.53 [.690] x 12.27 [.483]	17.53 [.690] x 11.51 [.453]	10.21 [.402] x 12.27 [.483]
MAX CABLE	3	17.53 [.690] x 12.27 [.483]	17.53 [.690] x 11.51 [.453]	17.53 [.690] x 12.27 [.483]	17.53 [.690] x 11.51 [.453]	18.42 [.725] x 12.27 [.483]
OPENING	4	31.55 [1.242] x 12.27 [.483]	31.55 [1.242] x 11.51 [.453]	31.52 [1.241] x 12.27 [.483]	31.52 [1.241] x 11.51 [.453]	31.52 [1.241] x 12.27 [.483]
	5	31.55 [1.242] x 15.09 [.594]	31.55 [1.242] x 14.33 [.564]	31.52 [1.241] x 15.09 [.594]	31.52 [1.241] x 14.33 [.564]	31.44 [1.238] x 15.09 [.594]
	6 <sup>*0</sup>	31.55 [1.242] x 16.69 [.657]	31.55 [1.242] x 15.93 [.627]	31.52 [1.241] x 16.69 [.657]	31.52 [1.241] x 15.93 [.627]	31.52 [1.241] x 16.69 [.657]
	1	30.54 [1.08] <sup>*1</sup>	40.50 [1.43] <sup>*2</sup>	28.03 [0.99]* <sup>1</sup>	39.11 [1.38] <sup>*2</sup>	20.55 [0.72]* <b>1</b>
	2	37.44 [1.32]* <sup>1</sup>	45.24 [1.60]* <sup>2</sup>	37.47 [1.32]*1	50.39 [1.78]* <sup>2</sup>	27.71 [0.98] <sup>*1</sup>
WEIGHT (grams)	3	45.92 [1.62] <sup>*1</sup>	55.22 [1.95]* <sup>2</sup>	50.81 [1.79] <sup>*1</sup>	63.19 [2.23]* <sup>2</sup>	33.19 [1.17] <sup>*1</sup>
[ounces]	4	62.06 [2.19] <sup>*1</sup>	71.60 [2.53]* <sup>2</sup>	71.24 [2.51] <sup>*1</sup>	87.81 [3.10] <sup>*2</sup>	40.64 [1.43]* <b>1</b>
	5	63.94 [2.26] <sup>*1</sup>	74.00 [2.61]* <sup>2</sup>	73.56 [2.59]* <sup>1</sup>	91.80 [3.24]* <sup>2</sup>	41.11 [1.45] <sup>•1</sup>
	6 <sup>*0</sup>	68.44 [2.41] <sup>*1</sup>	69.34 [2.44] <sup>*3</sup>	78.88 [2.78] <sup>*1</sup>	91.11 [3.21]* <sup>3</sup>	44.75 [1.58]* <mark>1</mark>
	1	Std-D:9, 5W1,2WK2; High-D:15,	8W2	Std-D:9, 5W1,2WK2; High-D:15,8W2		Std-D: 9; High-D: 15
	2	Std-D:15, 3W3,3WK3,7W2,11W1; High-D:26, 19W1		Std-D:15, 3W3,3WK3,7W2,11W1; High-D:26, 19W1		Std-D: 15; High-D: 26
CONTACT ARRANGEMENT	3	Std-D:25, 5W5,9W4,13W3,17W2,21W1; High-D:44, 15W4		Std-D:25, 5W5,9W4,13W3,17W2,21W1; High-D:44, 15W4		Std-D: 25; High-D: 44
COMPATIBILITY	4	Std-D:37, 8W8,13W6,17W5,21WA4,25W3,27W2; High-D:62, 45W2		Std-D:37, 8W8,13W6,17W5,21WA4,25W3,27W2; High-D:62, 45W2		Std-D: 37; High-D: 62
	5	Std-D:50, 24W7,36W4,43W2,47W1; High-D:78		Std-D:50, 24W7,36W4,43W2,47W1; High-D:78		Std-D: 50; High-D: 78
	6 <sup>*0</sup>	Std-D:46W4; High-D:104		Std-D:46W4; High-D:104		High-D: 104

<sup>10</sup>=VL/V3 option does not apply for Shell size 6. |<sup>11</sup>=Weight for 'E' Jackscrew configuration, contact techincal sales for 'E6' and 'E7" | <sup>12</sup>= Weight for 'VL' lock lever, contact technical sales for 'T2' and 'V3' | <sup>13</sup>= Weight for 'T2' jackscrew

# **CREATE A PART**

For additional information on accessories listed in Mounting Options, Backshell Style and Locking Systems, see our D-sub Accessories Catalog Contact Technical Sales to include a Lightweight Aluminum Backshell as part of your Positronic connector kit part number.



St	traight Exit	

AS Side Exit

А

AL Low Profile

MATERIAL & FINISH OPTIONS					
Bac	kshell & Cable Clamp Finish	Hardware Material & Finish			
Standard Platings					
Ν	Nickel	Steel with nickel plate			
С	No finish	Steel with nickel plate			
Optional Platings					
А	Anodize	Steel with nickel plate			
B*1	Anodize	Brass with zinc plate and chromate seal			
D*1	No finish	Brass with zinc plate and chromate seal			
I.	Yellow chromate conversion	Steel with nickel plate			
J*1	Yellow chromate conversion	Brass with zinc plate and chromate seal			

\*1 Offered only with T2, E, E6, and E7 locking system options

All dimensional tolerances are ± 0.38 [0.015], unless otherwise specified: ±0.03 mm [0.001 inches] for male contact mating diameters; ±0.08 mm [0.005 inches] for all other diameters; ±0.38 mm [0.015 inches] for all other diameters; ±0.38 mm [0.38 mm [0.015 inches] for all other dia

Information in this catalog is proprietary to Positronic and its subsidiaries. Positronic believes the data contained herein to be reliable. Since the technical information is given free of charge, the user employs such information at his own discretion and risk. Positronic assumes no responsibility for results obtained or damages incurred from use of such information in whole or in part.

The following trademarks are owned by Positronic Industries, Inc.: Positronic Industries, Inc.®, Positronic®, Connector Excellence®, P+ logo®, PosiBand®, PosiShop®, Optik-D<sup>TM</sup>, and The Science of Certainty®. The color blue as it appears on various connectors is a trademark of Positronic Industries, Inc., Registered in U.S. Patent and Trademark Office.

Positronic | Europe

F-32020 Auch Cedex 9 France

contact@connectpositronic.com

46 route d'Engachies

+33 5 6263 4491

#### Positronic | Asia

3014A Ubi Rd 1 #07-01 +65 6842 1419 Singapore 408703 singapore@connectpositronic.com Products described within this catalog may be protected by one or more of the following US patents:

#4,900,261<sup>.</sup> #5,255,580 #5,329,697 #6,260,268 #6,835,079 #7,115,002 #8,944,697 #9,304,263

Patented in Canada, 1992 Other patents pending

Federal Supply Code for Manufacturers Positronic Industries: 28198 Positronic Industries SAS: FA7Y0 Positronic Asia PTE LTD: QB952

#### **Sales Offices**

Positronic has local sales representation all over the world. For the nearest sales office visit www.connectpositronic.com/sales

#### Positronic | Americas

423 N Campbell Ave Springfield MO 65806 USA +1 800 641 4054 info@connectpositronic.com

#### connectpositronic.com

#### THE SCIENCE OF CERTAINTY